
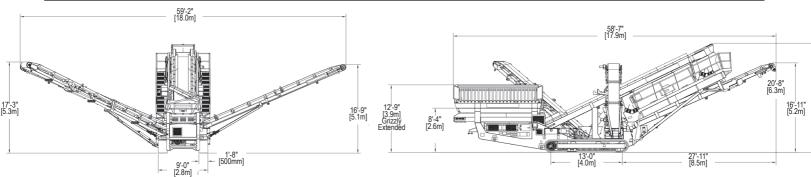
# SCREEN MACHINE 520TS3 SPYDER SCREEN PLANT



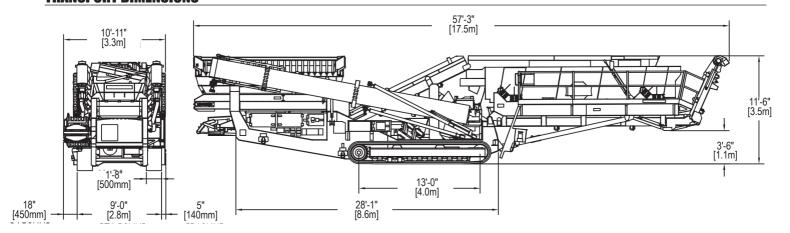




## **520TS3 Spyder Screen Specifications**



### TRANSPORT DIMENSIONS





#### **SCREENS**

- Triple-deck, two-bearing screen box
- All three decks measure 5'-0" x 20'-0" (1.5m x 6.1m)
- Adjustable screen angles (4 operating positions 18°, 21°, 24°, 27°)
- 1/4" (6mm) USA-made Grade 80 steel screen box walls
- Smooth Start<sup>™</sup> Technology (US Patent #6,669,026)
- · Main and Fines conveyors split from screen box for easy maintenance
- · Top and middle decks are side tension, bottom deck is end tension

#### **POWER SYSTEMS and CONTROLS**

- CAT® C4.4 110 HP (82kw) Tier IV Final diesel engine
- 75 gallon (284L) fuel tank with lockable fuel cap
- 120 gallon (454L) baffled hydraulic tank
- Four (4) emergency stops plus (1) stop button on wireless remote
- Digital control panel monitors all machine functions and any required routine maintenance

#### **UNDERCARRIAGE**

- · Heavy-duty tracks with 10" (260mm) ground clearance
- 20" (500mm) shoe width w/outside track dimension of 9'-0" (2.8m)
- · Sealed and lubricated pins and bushings

#### MAIN/DISCHARGE WINDROW CONVEYORS

- 42" (1,067mm) main belt raises from screen box for maintenance
- · Overs, Large Mids, Small Mids discharge belts cleated and variable speed
- 16'-9" (5.1m) Oversize discharge height / 24" (600mm) belt width
- 16'-11" (5.2m) Fines discharge height / 42" (1.067mm) belt width
- 17'-3" (5.3m) Large Mids discharge height / 24" (600mm) belt width
- 16'-9" (5.1m) Small Mids / 24" (600mm) belt width
- Side discharge belt angles: 18°, 21°, 24°; Fines belt adjustable up to 25°

#### **HOPPER/FEEDER**

- 1/4" (6mm) thick steel side walls
- 9 7/8" (251mm) center-to-center spacing on idlers
- 5" (127mm) diameter center idler cans
- 42" (1,067mm) wide 3-ply 330 PIW belt
- Hydraulic motor drive with 12" (305mm) lagged head pulley
- Low feed height 8'-4" (2.6m) without grizzly
- Feed height of 12'-9" (3.9m) at high side of grizzly (3 height settings)
- 9 Cu. Yard (6.9 Cu. Meter) hopper capacity
- Feed opening 14'-10" x 4'-2" (4.5m x1.3m) without grizzly
- Feed opening 16'-0" x 5'-6" (4.9m x1.7m) with grizzly
- Feed Match: 3-4 yd3 loader or 1-3 yd3 excavator

Height	Length	Width	Weight	Тор	Mid	Bottom	Conveyor Widths				Discharge Heights				Engine	Tracks	Fuel	Hydraulic
_				Deck	Deck	Deck	Oversize	Lg Mids	Sm Mids	Fines	Oversize	Lg Mids	Sm Mids	Fines			Capacity	Capacity
20'-8"	58'-7"	59'-2"	71,000lbs	5'-0"x20'-0"	5'-0"x20'-0"	5'-0"x20'-0"	24"	24"	24"	42"	16'-9"	17'-3"	16'-9"	16'-11"	CAT	18" wide	75gal	120gal
6.3m	17.9m	18.0m	32,205kg	1.5m	1.5m	1.5m	600mm	600mm	600mm	1,067mm	5.1m	5.3m	5.1m	5.2m	110 HP	500mm	284L	454L
				x6.1m	x6.1m	x6.1m									82kw			